Initial Report

SOE Alumni Survey
August 18th 2017, 10:52 am CDT

Q6 - Please select grade levels you have taught:

| # | Answer | Count |
|---|-------------------|-------|
| 1 | Pre K - 5th grade | 562 |
| 2 | 6th - 8th grade | 459 |
| 3 | 9th - 12th grade | 392 |
| | Total | 1413 |

| Please select grade levels you have taught: | Count |
|---|--------|
| Please select grade levels you have taught: | 900.00 |

Q5 - If you taught as a K-12 specialist, please indicate your subject area(s)

| # | Answer | Count |
|----|----------------------|-------|
| 1 | Music | 32 |
| 4 | Library | 21 |
| 5 | Physical Education | 58 |
| 6 | Art | 15 |
| 7 | Special Education | 135 |
| 8 | Technology | 26 |
| 9 | Reading | 122 |
| 10 | Vocational Education | 20 |
| 11 | Other | 168 |
| | Total | 597 |

| If you taught as a K-12 specialist, please indicate your subject area(s) | |
|--|--------|
| If you taught as a K-12 specialist, please indicate your subject area(s) - Selected Choice | 479.00 |

Q7 - Did you student teach in William Carey's undergraduate education program?

| # | Answer | Count |
|---|--------|-------|
| 1 | Yes | 305 |
| 2 | No | 617 |
| | Total | 922 |

| # | Field | Minimum | Maximum | Mean | Std Deviation | Variance | Count |
|---|---|---------|---------|------|------------------|----------|-------|
| 1 | Did you student teach in William Carey's undergraduate education program? | 1.00 | 2.00 | 1.67 | 0.47 | 0.22 | 922 |

Q11 - Which campus did you attend as an undergraduate student at William Carey?

| # | Answer | Count |
|---|-------------|-------|
| 1 | Tradition | 51 |
| 2 | Hattiesburg | 249 |
| | Total | 300 |

| # | Field | Minimum | Maximum | Mean | Std Deviation | Variance | Count |
|---|---|---------|---------|------|------------------|----------|-------|
| 1 | Which campus did you attend as an undergraduate student at William Carey? | 1.00 | 2.00 | 1.83 | 0.38 | 0.14 | 300 |

Q13 - Were you in William Carey's Alternate Route Educator Program?

| # | Answer | Count |
|---|--------|-------|
| 1 | Yes | 206 |
| 2 | No | 712 |
| | Total | 918 |

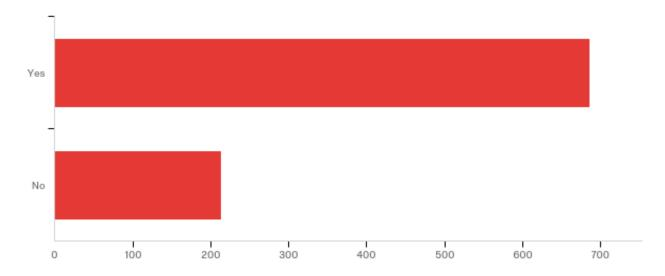
| Field | Minimum | Maximum | Mean | Std Deviation | Variance | Count |
|---|---------|---------|------|------------------|----------|-------|
| Were you in William Carey's Alternate Route Educator Program? | 1.00 | 2.00 | 1.78 | 0.42 | 0.17 | 918 |

Q8 - Which campus did you attend the Alternate Route Educator Program at William Carey?

| # | Answer | Count |
|---|-------------|-------|
| 1 | Tradition | 58 |
| 4 | Hattiesburg | 140 |
| | Total | 198 |

| Field | Minimum | Maximum | Mean | Std Deviation | Variance | Count |
|--|---------|---------|------|------------------|----------|-------|
| Which campus did you attend the Alternate Route Educator Program at William Carey? | 1.00 | 4.00 | 3.12 | 1.37 | 1.86 | 198 |

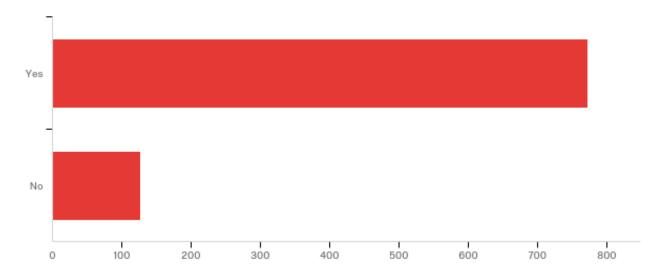
Q16 - Are you currently teaching?



| # | Answer | % | Count |
|---|--------|--------|-------|
| 1 | Yes | 76.31% | 686 |
| 2 | No | 23.69% | 213 |
| | Total | 100% | 899 |

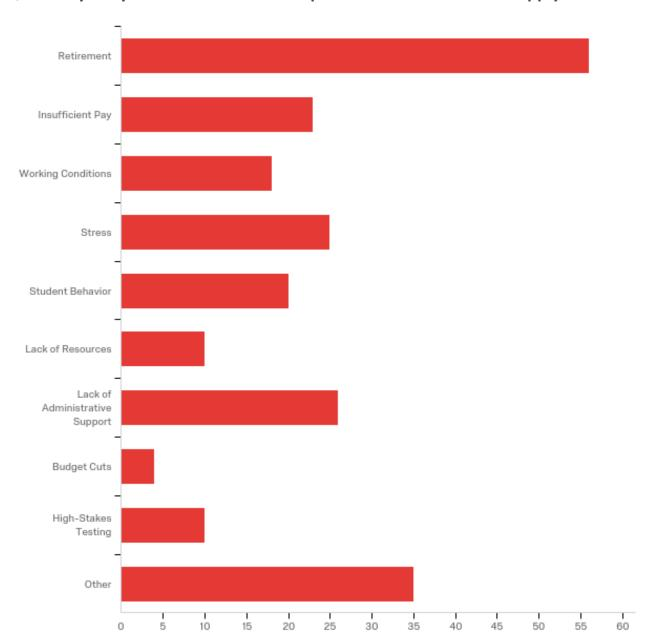
Q17 - How many years have you worked as a licensed educator?

Q21 - Are you still working in the field of Education?



| # | Answer | % | Count |
|---|--------|--------|-------|
| 1 | Yes | 85.87% | 772 |
| 2 | No | 14.13% | 127 |
| | Total | 100% | 899 |

Q18 - Why did you leave the education profession? Check all that apply.



| # | Answer | % | Count |
|---|--------------------|--------|-------|
| 1 | Retirement | 24.67% | 56 |
| 2 | Insufficient Pay | 10.13% | 23 |
| 3 | Working Conditions | 7.93% | 18 |
| 4 | Stress | 11.01% | 25 |
| 5 | Student Behavior | 8.81% | 20 |
| 6 | Lack of Resources | 4.41% | 10 |

| 7 | Lack of Administrative Support | 11.45% | 26 |
|----|--------------------------------|--------|-----|
| 8 | Budget Cuts | 1.76% | 4 |
| 9 | High-Stakes Testing | 4.41% | 10 |
| 10 | Other | 15.42% | 35 |
| | Total | 100% | 227 |

Q18_10_TEXT - Other

| Other |
|---|
| Lack of District Support |
| Brother's death |
| never taught |
| Started having children and decided to stay home |
| Never started |
| Left to stay home with children |
| Family |
| Moved to a state that did not recognize the alternate route certification |
| Never taught. |
| I had been living in Italy until this summer. Currently trying to gain employment as a teacher in Virginia. |
| Staying at home with my children |
| private business |
| military career |
| no jobs |
| To begin a family and stay home to raise our children. |
| Mother of 5 now |
| Death of a child |
| When I moved back to Hattiesburg I could not find a job |
| Took another job |
| Disability |
| wife/mother |

I had children and chose to stay home with them. I will return to the education field once they go to kindergarten.

became disabled

Had my first child and decided I wanted to stay home to raise a family and could also work part time in my family's business

Wanted to work in Church Music field

Surrender to Ministry

Never could get certified

Stay home with my children

My kids were born. Stayed home.

The Lord led me to work in ministry full time.

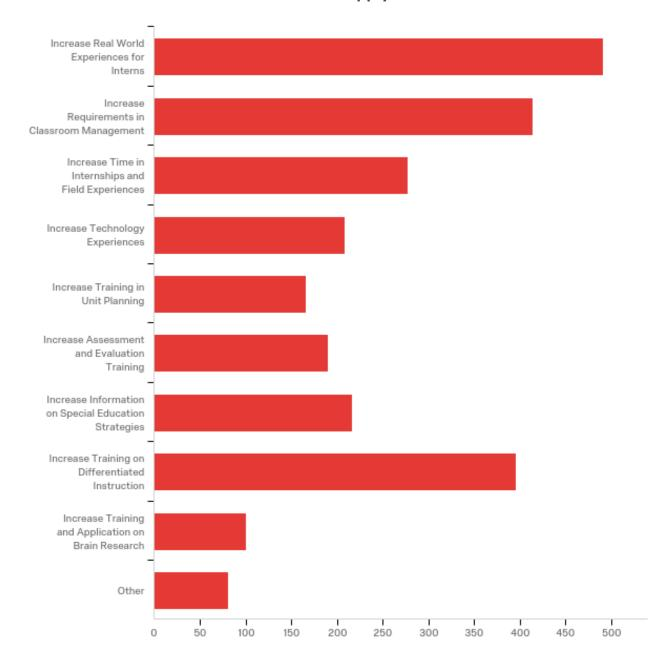
Went to Banking School

spouse

Bad lead teacher

No fun

Q19 - What improvements to the teacher preparation programs would you recommend to the School of Education? Check all that apply.



| # | Answer | % | Count |
|---|--|--------|-------|
| 1 | Increase Real World Experiences for Interns | 19.32% | 491 |
| 2 | Increase Requirements in Classroom Management | 16.29% | 414 |
| 3 | Increase Time in Internships and Field Experiences | 10.94% | 278 |
| 4 | Increase Technology Experiences | 8.18% | 208 |

| 5 | Increase Training in Unit Planning | 6.53% | 166 |
|----|--|--------|------|
| 6 | Increase Assessment and Evaluation Training | 7.47% | 190 |
| 7 | Increase Information on Special Education Strategies | 8.54% | 217 |
| 8 | Increase Training on Differentiated Instruction | 15.58% | 396 |
| 9 | Increase Training and Application on Brain Research | 3.97% | 101 |
| 10 | Other | 3.19% | 81 |
| | Total | 100% | 2542 |